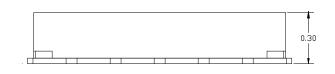
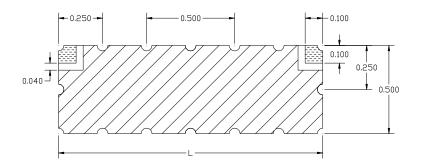
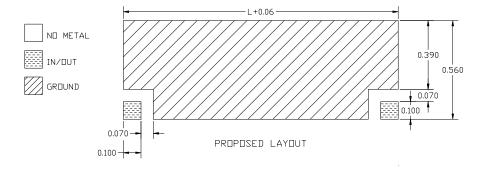
Outline Drawings

Surface Mount









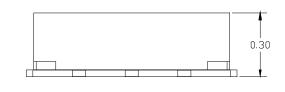
Package Number	L inches
SMD-1-050	0.50
SMD-1-075	0.75
SMD-1-100	1.00
SMD-1-125	1.25
SMD-1-150	1.50
SMD-1-175	1.75
SMD-1-200	2.00
SMD-1-225	2.25
SMD-1-250	2.50

Notes:

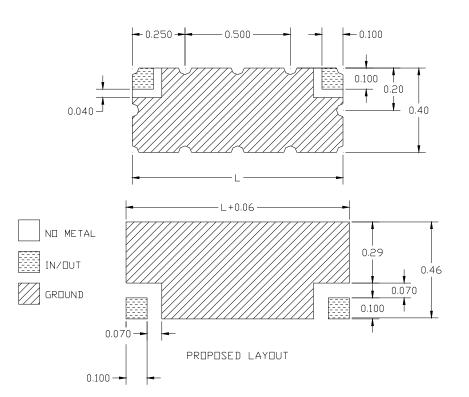
- 1. Surface mount package Metal cover, non-hermetic
- 2. Dimensions in inches
- 3. If boards are cleaned after installation, dry completely to remove any moisture.
- 4. The customer should verify that the proposed layout will be acceptable for their application
- 5. Other configuration are available. Contact the factory with your requirements

Outline Drawings

Surface Mount







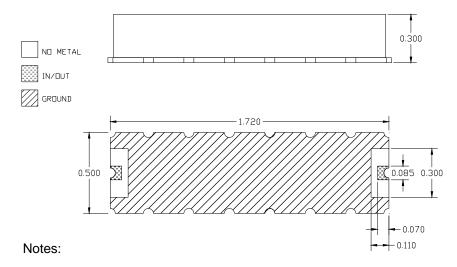
Package Number	L inches
SMD-2-050	0.50
SMD-2-075	0.75
SMD-2-100	1.00
SMD-2-125	1.25
SMD-2-150	1.50
SMD-2-175	1.75
SMD-2-200	2.00
SMD-2-225	2.25
SMD-2-250	2.50

Notes:

- 1. Surface mount package Metal cover, non-hermetic
- 2. Dimensions in inches
- 3. If boards are cleaned after installation, dry completely to remove any moisture.
- 4. The customer should verify that the proposed layout will be acceptable for their application
- 5. Other configuration are available. Contact the factory with your requirements

Outline Drawings

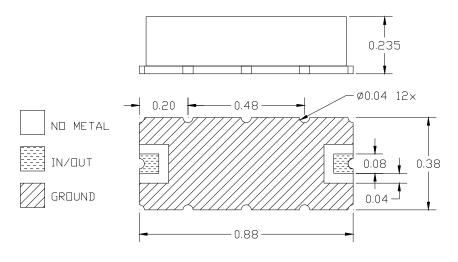
Surface Mount



Package L Number inches SMD-3-172 1.72

- 1. Surface mount package Metal cover, non-hermetic
- 2. Dimensions in inches
- 3. If boards are cleaned after installation, dry completely to remove any moisture.
- 4. Other configuration are available. Contact the factory with your requirements

Surface Mount





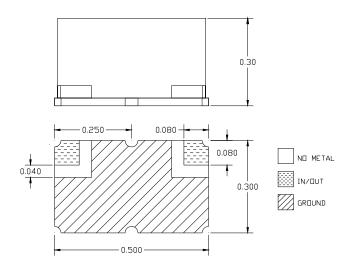
Package	L
Number	inches
SMD-4-088	0.88

Notes:

- 1. Surface mount package Metal cover, non-hermetic
- 2. Dimensions in inches
- 3. If boards are cleaned after installation, dry completely to remove any moisture.
- 4. Other configuration are available. Contact the factory with your requirements

Outline Drawings

Surface Mount



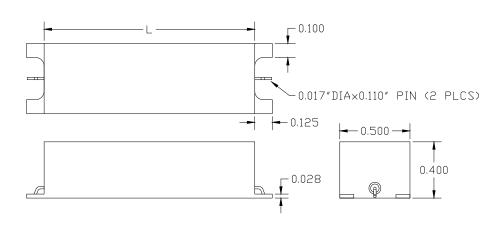


Package	L
Number	inches
SMD-5-050	0.50

Notes:

- 1. Surface mount package Metal cover, non-hermetic
- 2. Dimensions in inches
- 3. If boards are cleaned after installation, dry completely to remove any moisture.
- 4. Other configuration are available. Contact the factory with your requirements

Surface Mount





Package Number	L inches
SMD-6-100	1.00
SMD-6-125	1.25
SMD-6-150	1.50
SMD-6-175	1.75
SMD-6-200	2.00

Notes:

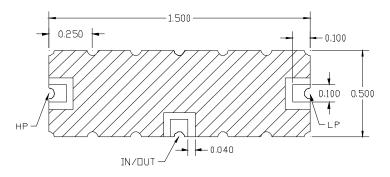
- 1. Surface mount package Metal cover, hermetic
- 2. Dimensions in inches
- 3. If boards are cleaned after installation, dry completely to remove any moisture.
- 4. Other configuration are available. Contact the factory with your requirements

Outline Drawings

Surface Mount—Diplexer





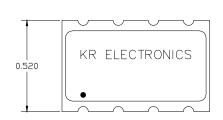


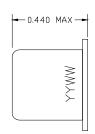
Package	L
Number	inches
SMD-7-150	1.50

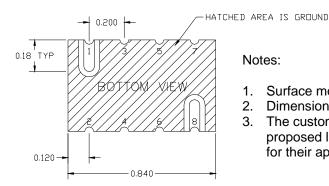
Notes:

- 1. Surface mount package Metal cover, non-hermetic
- 2. Dimensions in inches
- 3. If boards are cleaned after installation, dry completely to remove any moisture.
- 4. Other configuration are available. Contact the factory with your requirements

Surface Mount





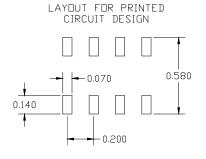


Notes:

- 1. Surface mount package
- 2. Dimensions in inches
- The customer should verify that the proposed layout will be acceptable for their application

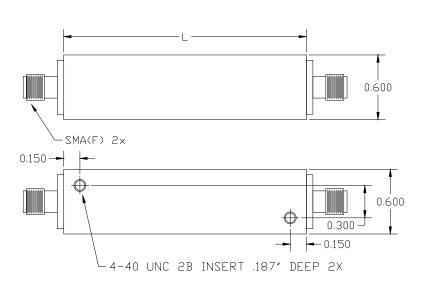


Package	L
Number	inches
SMD-8-084	0.84



Outline Drawings

SMA Package



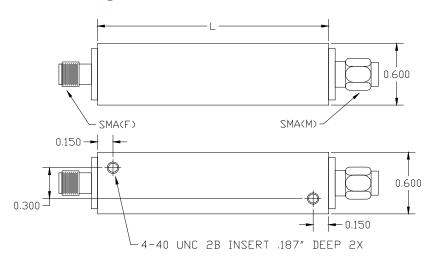


Package Number	L inches
SMA-1-100	1.00
SMA-1-125	1.25
SMA-1-150	1.50
SMA-1-175	1.75
SMA-1-200	2.00
SMA-1-225	2.25

Notes:

- 1. Rectangular metal case
- 2. Dimensions in inches
- 3. Other configurations are available. Contact the factory with your requirements.

SMA Package





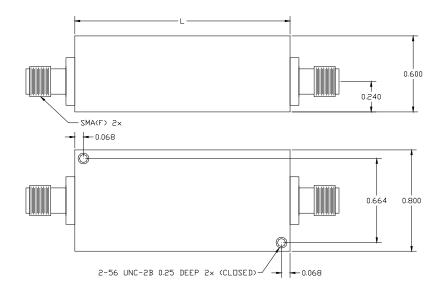
Package Number	L inches
SMA-2-100	1.00
SMA-2-125	1.25
SMA-2-150	1.50
SMA-2-175	1.75
SMA-2-200	2.00
SMA-2-225	2.25

Notes:

- 1. Rectangular metal case
- 2. Dimensions in inches
- 3. Other configurations are available. Contact the factory with your requirements.

Outline Drawings

SMA Package



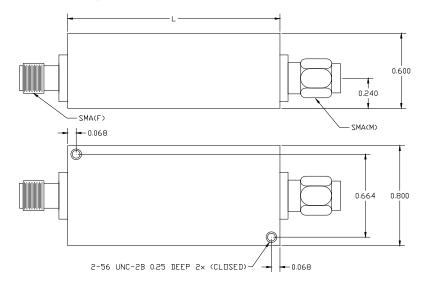


Package Number	L inches
SMA-3-100	1.00
SMA-3-125	1.25
SMA-3-150	1.50
SMA-3-170	1.70
SMA-3-200	2.00
SMA-3-225	2.25

Notes:

- 1. Rectangular metal case
- 2. Dimensions in inches
- 3. Other configurations are available. Contact the factory with your requirements.

SMA Package



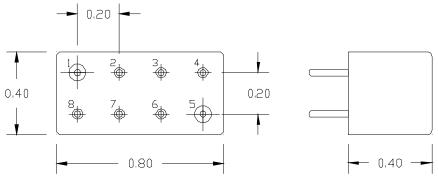
Package Number	L inches
SMA-4-100	1.00
SMA-4-125	1.25
SMA-4-150	1.50
SMA-4-170	1.70
SMA-4-200	2.00
SMA-4-225	2.25

Notes:

- 1. Rectangular metal case
- 2. Dimensions in inches
- 3. Other configurations are available. Contact the factory with your requirements.

Outline Drawings

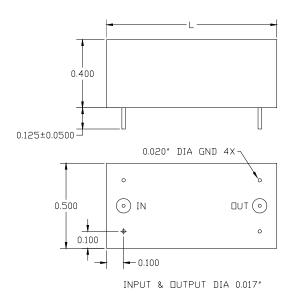
DIP Package





Metal Case
Pin 1 is Input Pin 5 is Output
All other Pins are Ground
All leads .030" diameter
Dimensions inches

PC Pins Package



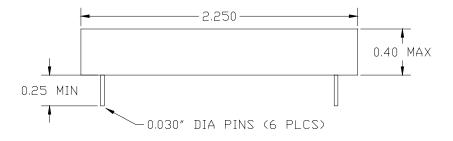
Package Number	L inches
PCB-1-075	0.75
PCB-1-100	1.00
PCB-1-150	1.50
PCB-1-175	1.75
PCB-1-200	2.00

Notes:

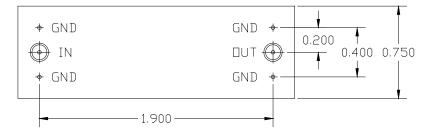
- 1. Rectangular metal case
- 2. Dimensions in inches
- 3. Other configurations are available. Contact the factory with your requirements.

Outline Drawings

PC Pins Package



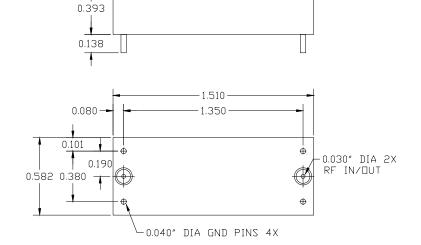
Package	L
Number	inches
PCB-2-225	2.25



Notes:

- 1. Rectangular metal case
- 2. Dimensions in inches
- 3. Other configurations are available. Contact the factory with your requirements.

PC Pins Package



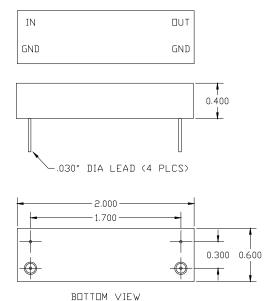


Package	L
Number	inches
PCB-3-1.51	1.51

Notes:

- 1. Rectangular metal case
- 2. Dimensions in inches
- 3. Other configurations are available. Contact the factory with your requirements.

Outline Drawings **PC Pins Package**



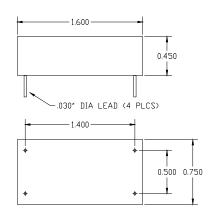
Package	L
Number	inches
PCB-4-200	2.00

Notes:

- 1. Rectangular metal case
- 2. Dimensions in inches
- 3. Other configurations are available. Contact the factory with your requirements.

PC Pins Package





Package	L
Number	inches
PCB-5-1.6	1.60

Notes:

- 1. Rectangular epoxy case
- 2. Dimensions in inches
- 3. Other configurations are available. Contact the factory with your requirements.